Arducam®

Datasheet

1080P Day and Night Vision USB Camera Module

CONTENT

- 1. Purpose
- 2. Effect
- 3. Technical parameters
- 4. Board Dimension Diagram
- 5. Imaging
- 6. Camera Parameters Interface
- 7. Function Inspection Criteria
- 8. Visual inspection criteria
- 9. Reliability Test
- 10. Packaging requirements
- 11. Other

Version	Compile	Auditing	Authorize	DATE
V1.0	Bin L	Kai Z	Lee J	06.12.2023

1. Purpose

In order to fully describe the technical specifications referred to in technical cooperation, it usually needs to be expressed by a complete set of documents. As part of this, this datasheet specifies the specific technical specifications that a camera module should meet and is binding on this model.

2. Efficacity

This datasheet shall prevail if this it's inconsistent with the specifications in the general technical specifications of such goods.

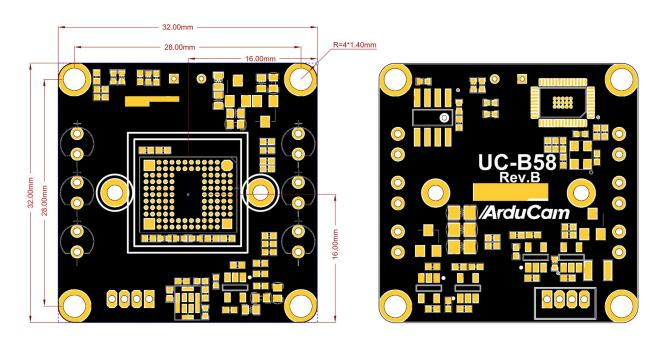
3. Technical Parameters

Image Sensor				
Sensor	IMX462			
Resolution	2MP			
Chroma	Color/Mono			
Shutter Type	Rolling shutter			
Optical Format	1/2.8"			
Output Format	MJPG/YUYV			
Pixel Size	2.9μm x 2.9μm			
Sensor Active Area	1920(H)*1080(V)			
Frame rate	MJPG: 30fps@320*240, 640*480, 1280*720, 1920*1080 YUY2: 30fps@320*240, 640*480			
Lens				
Focus Type	Manual Focus			
FOV	95°(D)x83°(H)x67°(V)			
Lens Mount	M12 Mount			
F.NO	F1.0			
E.F.L	3.9mm			
	USB Interface			
Interface	USB 2.0 device			
Connector	B4B-ZR			
UVC Compliant	No additional drivers required			
Electrical and Mechanical				
Operating Voltage	DC 5V +/- 5%			
Power Requirements	Max: 1.2W			
Operating Temp.	0°C to 70°C			
Camera Board Size	32mm x 32mm(Hole Pitch: 28mmx28mm)			
Functionality and Compatibility				

Audio	Single Microphone	
Supported OS	Windows, Linux, Android, and MAC	
Sample Application	Amcap	
	Brightness, Contrast, Hue, Saturation, Sharpness, Gama, White	
UVC Controls	Balance (Auto/Manual), Backlight comp, Gain, Exposure	
	(Auto/Manual)	

4. Lens & Board Dimension Diagrams

Unit: mm



5. Imaging

Visible Light during the Day



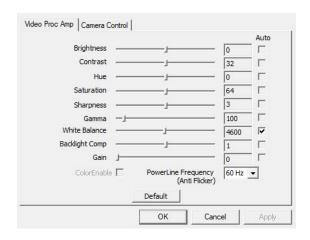
IR Sensitivity during the Night



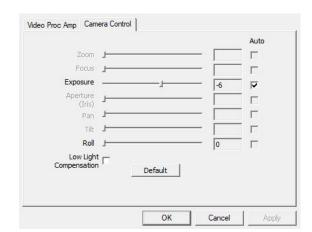
Website: www.arducam.com | Email: support@arducam.com |

6. Camera Parameters Interface

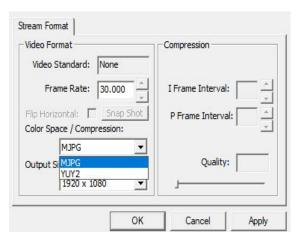
- Video Proc Amp

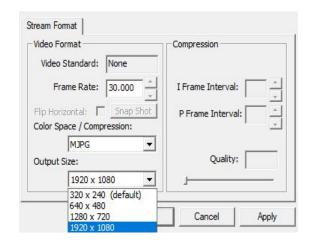


- Camera Control



- Video Capture Pin





7. Function Inspection Criteria

7.1 Function definition:

Camera module electrical performance and image quality.

7.2 Inspection methods

- Staff: Visual inspection personnel need to be trained and have normal color recognition ability. Their vision should be above 1.0 (or more than 1.0 after correction is acceptable), and their color discrimination ability can pass standard tests.
- Tool: Connect the computer, inspect images with AMCap software.
- Distance and Time

Observation distance: 30~55cm

Observation time for each surface: 3~5seconds

 Inspection condition: Visual inspection should be performed under unobtrusive fluorescent lamps, and its minimum illumination should be above 100 feet of candlelight, or 60W fluorescent lamps, inspected at 1.5m distance.

7.3 Accept criteria

- The image has no mess, color screen and discoloration.
- There is no white spot, black spot, dirt or dark angle in the image.
- The image is same clear on all corners

8. Visual Inspection Criteria

8.1 The definition of the appearance

Camera module appearance.

8.2 Test methods

- Staff: Visual inspection personnel need to be trained and have normal color recognition ability. Their vision should be above 1.0 (or more than 1.0 after correction is acceptable), and their color discrimination ability can pass standard tests.
- Distance and Time

Observation distance: 50~75cm,

Observation time for each surface: 3~5seconds

 Inspection condition: Visual inspection should be performed under unobtrusive fluorescent lamps, and its minimum illumination should be above 100 feet of candlelight, or 60W fluorescent lamps,

inspected at 1.5m distance.

• Observation angle: Observation angle between $40^{\circ} \sim 50^{\circ}$.

8.3 Accept criteria

- Cleanliness: Parts must be free of stains, dust, grease, and other stains. Smudges due to transportation materials are acceptable if they can be blown away or wiped off.
- Assembly surface: The parts to be assembled should avoid scratches, gouges, dents, bends, cracks, indentations, abrasions or other defects caused by improper assembly.

9. Reliability Test

Items	Condition	Specification	
High Tomporature Test	Temp.: 80°C	No abnormal	
High Temperature Test	Time: 96H		
Low Temperature Test	Temp: -20°C	No abnormal	
Low Temperature Test	Time: 96H	ino adiidiiilai	
H: J:4 T4	Temp: 60°C	No abnormal	
Humidity Test	Humidity: 80-85%		
	Time: 24H	No abnormal	
Cable Tensile Strength Test	Loading weight: 4KG		
	Time: 60s		
	Hight: 60CM	Electric normal	
Drop Test	Number of times: 10		
	On the wood		
Vibration Test	Vibration machine vibration frequency to 50Hz	Electric normal	
Vibration Test	Vibration amplitude: 1.5MM;		
USB Connector	Vibration time: 30 Minutes	Electric norm: -1	
USD Connector	Number of times: 250	Electric normal	

10. Packing Request

- Products should be strictly based on product characteristics to develop corresponding packaging standards and follow the implementation to ensure that the product is used within the specified use and storage period, to achieve anti-static, moisture-proof, shock-proof, mildew-proof, anti-barbaric handling and other signs and related warranty requirements. Product packaging should be marked: Supply-side name / logo, Product Model specifications, containing the number, production date / batch number and order number.
- The product's outer packaging should be marked with: supplier name / sign, product model specification, built-in quantity, production date / batch number and order number.
- The packing and packing scheme are based on the customer's requirements, and the two parties will negotiate the specific details. The sealed samples shall prevail.

11. Others

- Changes to this acknowledgement need to be confirmed by both parties, and any modification by either party is invalid.
- This acknowledgment must be signed and returned within seven working days of receipt by the client, late regarded as the default.